

PANEL WITH POLYISOCYANURATE (POLYURETHANE) CORE

NOREX® ARCHITECTURAL PANELS ARE HIGH-ENERGY-EFFICIENT INSULATED PANELS DESIGNED FOR BUILDING ENVELOPES.

	/ NOREX-H	1 /	/ NO	REX-L		NOREX-S	
DESCRIPTION	> Horizontal & vertical mounts > Joint with concealed faste > Deep fluting 3/4 in. (19min deep and either 3/8 in. (9in or 3/4 inch (19mm) wide > Different architectural arrangements > Applications: outdoor wal	ners > m) > 0.5mm) >	 Vertical mounting Joint with conce Applications: ou ceilings Pressure Equalized Joint 	aled fasteners tdoor wall, indoo	joint	cal mounting with straight cations: interior partitions	
WIDTH (1)(2)	24, 30, 36 or 41½ in.	2	24, 30, 36 or 42½	in.	44 in.		
THICKNESS	2, 3 et 4 in.	2	2, 3, 4, 5 et 6 in.		2, 3, 4 et 5 in.		
R-VALUE	R 7.41/in. (ASTM C-518 13°C- 35°C)						
LENGTH	7 to 52ft. 3in.						
STEEL INNER FACE	> 0.019 in. (0,483 mm) standard thickness — 26 Ga > 0.023 in. (0,584 mm) optional — 24 Ga						
STEEL OUTER FACE	0.0285 in. (0.724mm) thickness – cal. 22		> 0.019 in. (0.483 mm) standard thickness – 26 Ga > 0.0285 in. (0.724 mm) optional – 22 Ga				
JOINTS	1					2	
WEIGHT (3)(4)	Thickness (inch)	2	3	4	5	6	
	Weight (lbs/ft²)	2.22	2.44	2.66	2.88	3.11	

(1) The final module width may change due to variations in fabrication and installation. We do not recommend designing a panel arrangement in which the module width plays a critical role. (2) 2 in. panels are not available in 24 and 30 in. width. (3) Panel weight for a Norex-L 42 1/2 in. wide panel. (4) Calculations based on 26 gauge steel on both sides and an insulated density of 2.65.

APPLICATIONS

Norex panels can be found in a variety of applications including industrial and commercial buildings, Cold-storage and controlledenvironment buildings, Sports centers, Interior partitions and Suspended ceilings with limited load-bearing capacity.

FEATURES / BENEFITS



- > Exclusive and superior fastening system
- > Wider girt spacing reduces costs
- > Fast, simple & economical installation

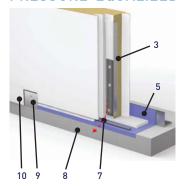


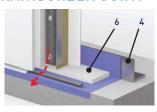
- > The materials are environmentally friendly and nontoxic
- > Can contribute to obtaining LEED certification for a project




- > No cavities, moisture penetration, thermal bridges, risk of interstitial condensation, or lack of insulation
- > Norex-L pressure-equalized rainscreen joint ensures that the building envelope is well sealed
- > Factory-applied butyl joint sealer ensures maximum seal

PRESSURE-EQUALIZED RAINSCREEN







1 AIR CAVITY

3 NOREX® FASTENER

2 BUTYLE

- **STRUCTURAL ANGLE**
- **VAPOR**
- **BARRIER** 6 POLYETHYLENE
- 7 WEEP HOLE
- 8 FOUNDATION
- 9 TRIM HANGER
- 10 TRIM

PROPERTY	METHOD	RESULTS
R Value/in. of thickness	ASTM C518	7.41
Density (lb/ft³)	ASTM D1622	Density (pcf) 2.29 Std dev 0.01
Compressive strength (psi)	ASTMD1621	13.7 PSI (3in. Thick Sample)
Flextural strength (psi)	ASTM C203	25-30
Permeability to water vapor (perms/in.)	ASTM E96/E96M	< 2,0
Water absorption (max.)	ASTM D2842	< 1.5%
Dimensional stability (max.)	ASTM 2126	Dimensional Stability Std dev 0.2 7 day Vol Chg @ 70ºC/97% R.H 4.3
Linear thermal dilation coefficient (in./in./ ºF)	ASTM D696	35.47 x 10-6

	/ PROCEDURE	/ TITLE	RESULTS	/
FIRE CANADA	CAN/ULC-S101	Fire endurance tests of building construction and materials	Meets 10 minutes stay-in-place requirements	
	CAN/ULC-S102	Surface burning characteristics of building materials and assemblies	Meets the National Building Code of Canada requirements	
	CAN/ULC-S134	Fire test of exterior wall assemblies	Complies with the fire-spread and heat-flux limitations required by the National Building Code of Canada	
	CAN/ULC-S138	Fire growth of insulated building panels in a full-scale room configuration	Test requirements have been met	
	S-126	Fire spread under roof deck assembly	Test requirements have been met	
FIRE US	ASTM E84	Surface burning characteristics of building materials	Flame spread <25 Smoke developed <450	III St
	FM 4880	Class 1 fire rating of insulated wall, ceiling and roof panels	Product approved	<
STRUCTURAL	ASTM E72	Deflexion tests of panels for building construction	See Load Chart	
	FM 4881	Class 1 exterior wall structural performance	See FM Wall load Chart	
AIR INFILTRATION	ASTM E283	Rate of air leakage through curtain walls under specified pressure differences	Test requirements have been met	(
	ASTM E330	Structural performance of exterior walls by uniform static air pressure difference	Test requirements have been met	
THERMAL PERFORMANCE	ASTM C518	Steady-sate thermal transmission properties by means of heat-flow meter apparatus	R 7.41- Value 35/13°C k factor (W/m²- K/m) 19.5 R 769- Value 18/-4°C k factor (W/m²- K/m) 18.8	С
	CAN/ULC-S770-09	Long term thermal resistance	Testing requirements have been met per CAN/ULC-S704-11	
WATER INFILTRATION	ASTM E331	Water penetration of exterior walls by uniform static air pressure differences	Test requirements have been met	
	AAMA 501.1	Water penetration of exterior walls by dynamic air pressure	Test requirements have been met	











